Summer

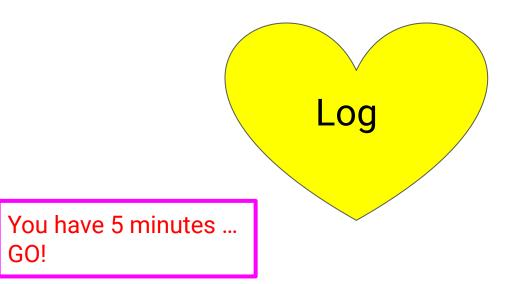
Week 9 lesson 3

Can I plan a poem?

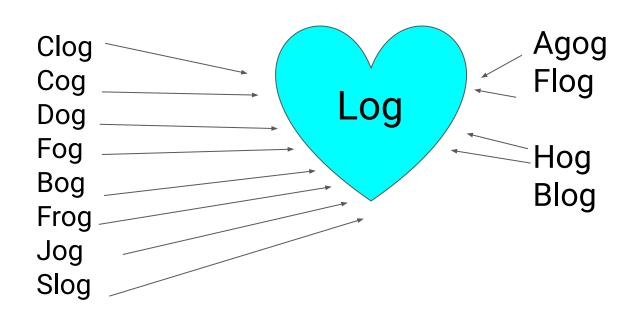
#### **Fast Five**

GO!

Think of a word that rhymes with



## How many did you think of?



# Today you will be planning your own poem based on The Sound Collector

Take a walk around your home and listen



What sounds might you hear?





### What can you hear?

Clocks ticking

Music playing

Toilets flushing

Taps running

Floors creaking

Washing machines spinning

Make a note of everything you hear



#### Here is your first stanza

As I walked in the door today

I sat upon the ground

I sat so still and didn't sway

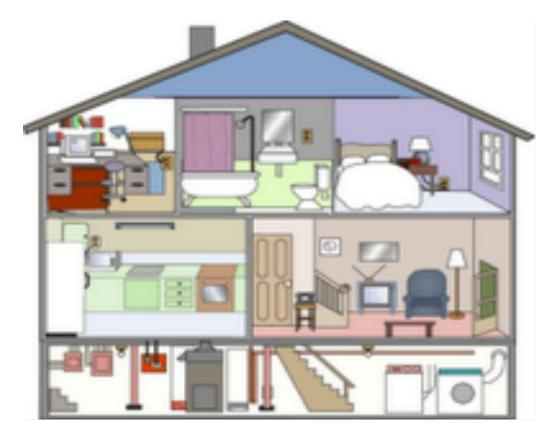
And listened to the sounds

Your next stanzas will be generated from noises in your home

#### Where could you collect sounds from?

The kitchen
Your bedroom
The bathroom
The lounge

Another room or location...



#### What do you need to remember when planning?

- Remember to ensure the poem rhymes (the last word in lines 2 and 4)
- Remember to have 4 lines in each stanza
- Consider the actions you can use when performing your poem.
- Think about how you will make eye contact and project your voice
- Ensure you use a good rhythm
- MAKE IT FUN!

#### **Activities**

Red Task: Choose 2 locations in your home. Go and sit in them and write down all the sounds that you hear. Use rhyming words for some of them

Yellow Task: Choose 3 locations in your home. Go and sit in them and write down all the sounds you hear. Write down some rhyming words for them.

Green Task: Choose 3 locations in your home. Go sit in them and write down all the sounds you hear using a rhyming word for each of them. For example ring rhymes with bling and whirring rhymes with blurring.

Complete the challenge